Data Sheet No. PD10021E

Series PVA33

Microelectronic Power IC BOSFET® Photovoltaic Relay Single-Pole, 130mA, 0-300V AC/DC

General Description

International

ICR Rectifier

The Photovoltaic AC Relay (PVA) is a single-pole, normally open solid state replacement for electromechanical relays used for general purpose switching of analog signals. It utilizes as an output switch a unique bidirectional (AC or DC) MOSFET power IC termed a BOSFET. The BOSFET is controlled by a photovoltaic generator of novel construction, which is energized by radiation from a dielectrically isolated light emitting diode (LED).

The PVA overcomes the limitations of both conventional and reed electromechanical relays by offering the solid state advantages of long life, high operating speed, low pick-up power, bounce-free operation, low thermal voltages and miniaturization. These advantages allow product improvement and design innovations in many applications such as process control, multiplexing, telecommunications, automatic test equipment and data acquisition.

The PVA can switch analog signals from thermocouple level to 300 volts peak AC or DC polarity. Signal frequencies into the RF range are easily controlled and switching rates up to 5kHz are achievable. The extremely small thermally generated offset voltages allow increased measurement accuracies.


Unique silicon technology developed by International Rectifier forms the heart of the PVA. The monolithic BOSFET contains a bidirectional N-channel power MOSFET output structure. In addition, this power IC chip has input circuitry for fast turn-off and gate protection functions. This section of the BOSFET chip utilizes both bipolar and MOS technology to form NPN transistors, P-channel MOSFETs, resistors, diodes and capacitors.

The photovoltaic generator similarly utilizes a unique International Rectifier alloyed multijunction structure. The excellent current conversion efficiency of this technique results in the very fast response of the PVA microelectronic power IC relay.

This advanced semiconductor technology has created a radically new control device. Designers can now develop switching systems to new standards of electrical performance and mechanical compactness.

Features

- BOSFET Power IC
 - 10¹⁰Operations ■
- 100µsec Operating Time ■
- 0.2µVolt Thermal Offset ■
- 3 milliwatts Pick-Up Power
 - 1000V/µsec dv/dt
 - Bounce-Free
 - 8-pin DIP Package
 - -40°C to 85°C ■
 - UL recognized



Part Identification

Part Number	Operating Voltage (AC/DC)	Sensitivity	Off-State Resistance
PVA2352	0 - 200V	5mA	10 ⁸ Ohms
PVA3324 PVA3354	0 – 300V	2 mA 5mA	10 ¹⁰ Ohms

(BOSFET is a trademark of International Rectifier)

Electrical Specifications (-40°C \leq T_A \leq +85°C unless otherwise specified)

INPUT CHARACTERISTICS		PVA3324	PVA3354	Units
Minimum Control Current (see figures 1 and 2)				DC
For 20mA Continuous Load Current		1.0	2.0	mA@25°C
For 100mA Continuous Load Current		2.0	5.0	mA@25°C
For 10mA Continuous Load Current	5.0	2.0	5.0	mA@85°C
Maximum Control Current for Off-State Resistance at 25°C		10		μA(DC)
Control Current Range (Caution: current limit input LED. See figure 6)		2.0 to 25		mA(DC)
Maximum Reverse Voltage		7.0		V(DC)

OUTPUT CHARACTERISTICS	PVA2352 PVA3324 PVA3354	Units
Operating Voltage Range	0 to ± 200 0 to ± 300	V _(PEAK)
Maxiumum Load Current 40°C (see figures 1and 2)	130	mA(DC)
Max. On-state Resistance 25°C (Pulsed) (fig. 4) 50 mA Load, 5mA Control	24	Ω
Min. Off-state Res <mark>istance @ 25</mark> °C (see figure 5)	10 ⁸ @160VDC 10 ¹⁰ @ 240VDC	Ω
Response Time @25°C (see figures 7 and 8)		
Max. T(on) @ 12mA Control, 50 mA Load, 100 VDC	100	μs
Max. T(off) @ 12mA Control, 50 mA Load, 50 VDC	50	μs
Max. Thermal Offset Voltage @ 5.0mA Control	0.2	µvolts
Min. Off-State dv/dt	1000	V/µs
Output Capacitance (see figure 10)	12	pF @ 50VDC

GENERAL CHARACTERISTICS (PVA2352, PV		Units	
Dielectric Strength: Input-Output		2500	V _{RMS}
Insulation Resistance: Input-Output @ 90V _{DC}		10 ¹² @ 25°C - 50% RH	Ω
Maximum Capacitance: Input-Output		1.0	pF
Max. Pin Soldering Temperature (1.6mm below seating plane, 10 seconds max.)		+260	
Ambient Temperature Range:	Operating	-40 to +85	°C
	Storage	-40 to +100	



SeriesPVA33

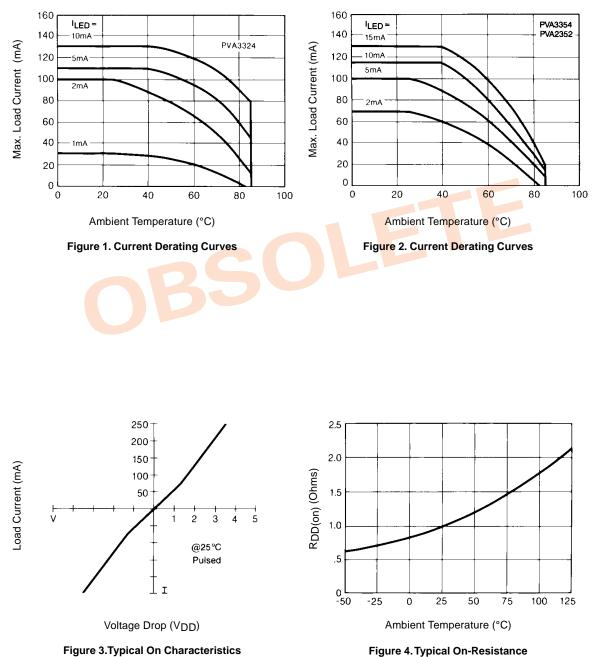
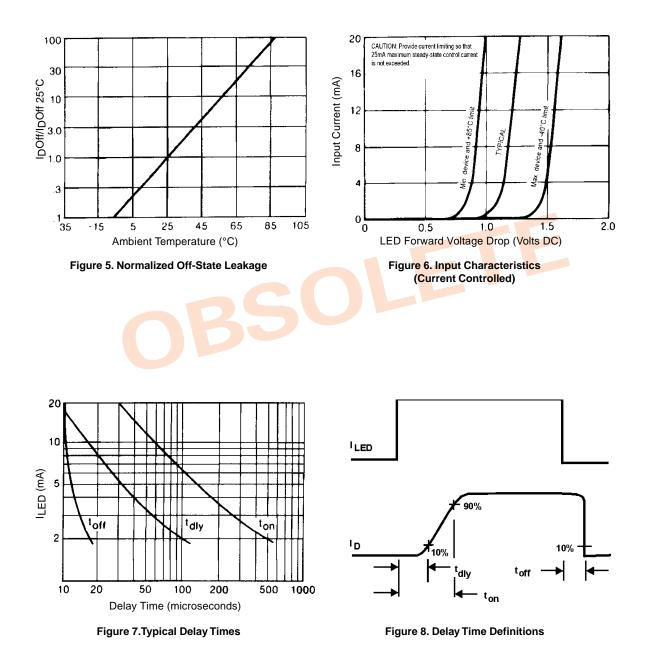


Figure 4. Typical On-Resistance

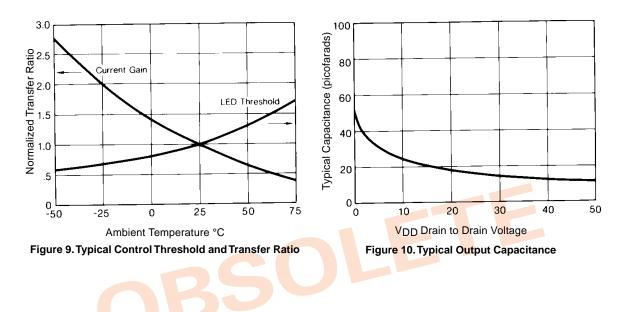
SeriesPVA33

Replaced by PVA33N

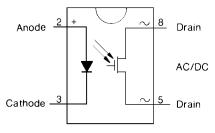
International **tor** Rectifier







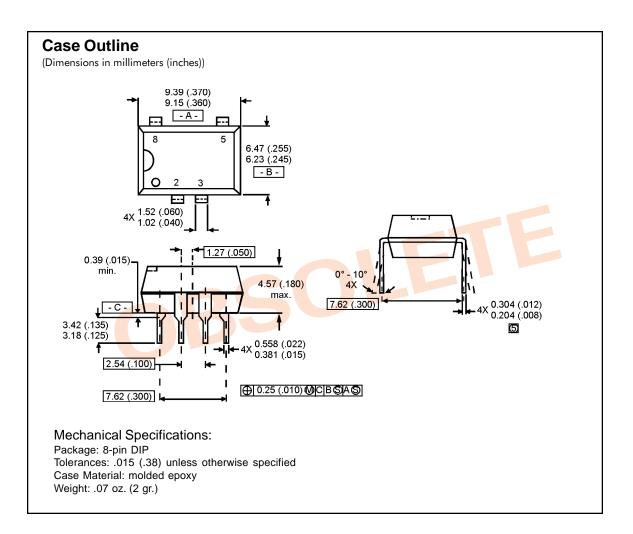
Wiring Diagram



SeriesPVA33

Replaced by PVA33N

International



International **ISR** Rectifier WORLD HEADQUARTERS: 233 Kansas St., El Segundo, California 90245 Tel: (310) 252-7105

http://www.irf.com/ Data and specifications subject to change without notice. 12/6/2000