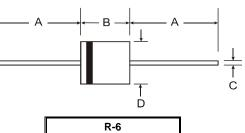


Features

- High Surge Current Capability
- Low Leakage and Forward Voltage Drop
- Lead Free Finish, RoHS Compliant (Note 1)

Mechanical Data

- Case: R-6
- Case Material: Molded Plastic. UL Flammability Classification Rating 94V-0
- Moisture Sensitivity: Level 1 per J-STD-020C
- Terminals: Finish Tin. Axial Leads, Solderable per MIL-STD-202, Method 208 @3
- Polarity: Color Band Indicates Cathode
- Ordering Information: See Page 3
- Approximate Weight: 2.1 grams



6405 - 6410

N-0					
Dim	Min	Max			
Α	25.40	-			
В	8.60	9.10			
С	1.20	1.30			
D	8.60	9.10			
All Dimensions in mm					

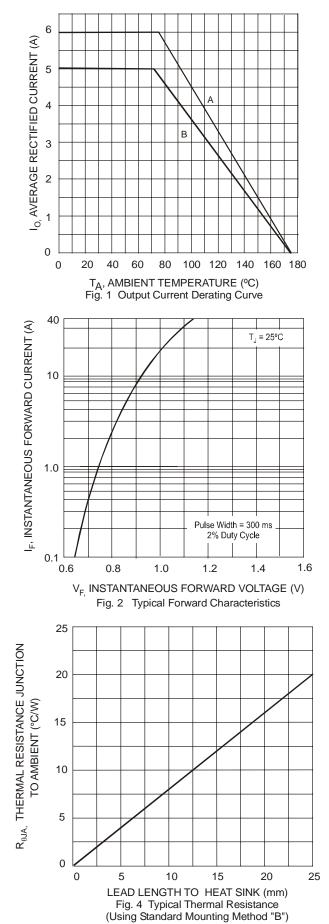
Maximum Ratings and Electrical Characteristics @T_A = 25°C unless otherwise specified

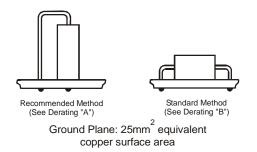
Ratings at 25°C ambient temperature unless otherwise specified. Single phase, halfwave, 60Hz, resistive or inductive load.

Characteristic	Symbol	6A05	6A1	6A2	6A4	6A6	6A8	6A10	Unit
Maximum Recurrent Peak Reverse Voltage	V _{RRM}	50	100	200	400	600	800	1000	V
Maximum RMS Voltage	V _{RMS}	35	70	140	280	420	560	700	V
Maximum DC Blocking Voltage	V _{DC}	50	100	200	400	600	800	1000	V
Maximum Average Forward Rectified Current 9.5mm lead length @ $T_A = 75^{\circ}C$ (See Fig. 1)	I _(AV)				6.0				А
Peak Forward Surge Current 8.3 ms single half sine- wave superimposed on rated load	I _{FSM}				400				А
Maximum Instantaneous Forward Voltage at 6.0A DC	V _{FM}				0.90				V
Maximum DC Reverse Current@ $T_A = 25^{\circ}C$ at Rated Blocking Voltage@ $T_A = 100^{\circ}C$	DM	10 100				μA			
Operating and Storage Temperature Range	Tj, T _{STG}	-65 to +175			°C				

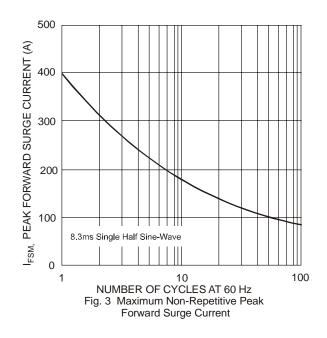
Notes: 1. RoHS revision 13.2.2003. Glass and high temperature solder exemptions applied, see EU Directive Annex Notes 5 and 7.







Printed Circuit Board Mounting Method





Ordering Information (Note 2)

Device	Packaging	Shipping		
6A05-T	R-6	500/Tape & Reel, 13-inch		
6A1-T	R-6	500/Tape & Reel, 13-inch		
6A2-T	R-6	500/Tape & Reel, 13-inch		
6A4-T	R-6	500/Tape & Reel, 13-inch		
6A6-T	R-6	500/Tape & Reel, 13-inch		
6A8-T	R-6	500/Tape & Reel, 13-inch		
6A10-T	R-6	500/Tape & Reel, 13-inch		

Notes: 2. For packaging details, go to our website at http://www.diodes.com/datasheets/ap02008.pdf.

IMPORTANT NOTICE

Diodes Incorporated and its subsidiaries reserve the right to make modifications, enhancements, improvements, corrections or other changes without further notice to any product herein. Diodes Incorporated does not assume any liability arising out of the application or use of any product described herein; neither does it convey any license under its patent rights, nor the rights of others. The user of products in such applications shall assume all risks of such use and will agree to hold Diodes Incorporated and all the companies whose products are represented on our website, harmless against all damages.

LIFE SUPPORT

Diodes Incorporated products are not authorized for use as critical components in life support devices or systems without the expressed written approval of the President of Diodes Incorporated.