Hardware (Continued)

tyco

Electronics

Slide Latch Clip Assembly for **Unfiltered Mating Half**

Material and Finish:

Screw, Washers and Hex Nut—Cold rolled steel, zinc plated clear chromate

Clip—Stainless steel

Technical Documents:

Instruction Sheet-408-7785

Plug or Receptacle (See Note 2.) Clip Rolled Edge Flat Washer

Lock Washer

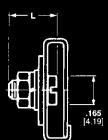
Kit Part Numbers:

Thread Size	Screw Length L	Pkg.	Screw Style	Part No.
4-40	.415 10.54	Unitf	1	206942-1
		Bulk		206942-2
2-56	.547 13.89	Unit	- 2	748078-1**

† Two assemblies per package.

* Each part is individually bulk packed for multiple kit orders.

** Designed for cable clamps with mounting ears. No flat washers included.



Notes:

- 1. All parts are packaged unassembled.
- Slide Latch Clip Assemblies can be used on any Subminiature D AMPLIMITE HD-20 metal-shell
- plug or receptacle.
 3. Slide Latch Clip Assemblies mate with Locking Post Assemblies shown below.

Locking Post Assembly

Material and Finish:

All Parts—Cold rolled steel, zinc plated clear or yellow chromate

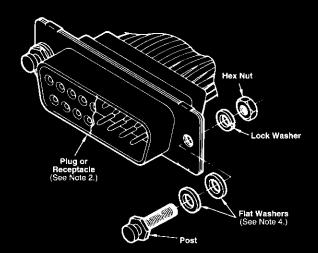
Related Product Data:

Connectors used with: HDE Metal-Shell or All-Plastic-

HDF Metal-Shell or All-Plastic

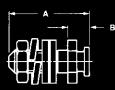
pages 130 & 131 HDP Metal-Shell—pages 95-107 HD Board Mount—pages 55-72, 83-90, 92-94

Instruction Sheets-408-6551 408-7785

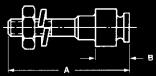


Thread Size	Locking Post Finish	Dimensions		Locking Post Kit Number (See Note 4)	
		Α	В	Individual	Bulk Packed*
4-40	Yellow Chromate	. 410 10.41	.110 2.79	206514-1	206514-3
	Clear Chromate	.410 10.41	.110 2.79	206514-4	
	Yellow Chromate	. 560 14.22	. 110 2.79	206514-6	206514-7
2-56	Yellow Chromate	. 615 15.62	. 172 4.37	747242-1	
	Clear Chromate	.615 15.62	. 172 4.37	747242-3	_

^{*}Each part is individually bulk packed for multiple kit orders.



Part No. 206514-1



Part No. 747242-1

Notes:

- All parts are packaged unassembled.
- Each kit is comprised of two complete assemblies, as illustrated above.
- For front panel mounting, it is recommended that a shim be used between the connector flange and panel to prevent bowing of the flange.
- Locking posts with 2-56 thread size are to be used with cable clamps with mounting flanges. Locking posts with 4-40 thread size can be used with all other
- cable clamps
 5. Locking posts mate with slide latches (page 154).

Catalog 82068 Revised 3-04

www.tycoelectronics.com

Dimensions are in inches and millimeters unless otherwise specified. Values in brackets are metric equivalents.

Dimensions are shown for reference purposes only. Specifications subject to change.

USA: 1-800-522-6752 Canada: 1-905-470-4425 Mexico: 01-800-733-8926 C. America: 52-55-5-729-0425 South America: 55-11-3611-1514 Hong Kong: 852-2735-1628 Japan: 81-44-844-8013 UK: 44-141-810-8967