

Special Load PCB Relay RP3SL

- 1 pole 16A, 1 form A (NO) contact
- For high inrush currents up to 120A
- **■** Mono- or bistable
- 4kV/8mm coil-contact

Typical applications

Lighting control, timers, motor control, building automation.





Approvals
VDE REGNr. C894 (DC versions only), UL E214024
Technical data of approved types on request.

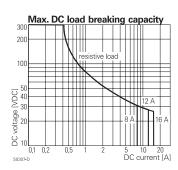
0	
Contact Data	
Contact arrangement	1 form A (NO)
Rated voltage	250VAC
Max. switching voltage	400VAC
Rated current	
flux proof version	16A
wash tight version	12A
Limiting making current	
max. 4 s, duty factor 10 %	25A
max. 20 ms (incandescent lamp)	120A
Breaking capacity max.	
flux proof version	4000VA
wash tight version	3000VA
Contact material	AgSnO
Frequency of operation, with/without load	960/72000h ⁻¹
Operate/release time max., monostable	14/12ms
Set/reset time max., bistable	30/25ms
Bounce time max.	
monostable	5/7ms
bistable	5/15ms

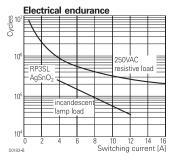
Contact ratings

O O I I I I I I I	<u> </u>		
Type	Contact	Load	Cycles
IEC61810			
RP3SL	A (NO)	16A, 250VAC resistive, 70°C	50x10 ³
RP7SL	A (NO)	12A, 250VAC resistive, 70°C	100x10 ³

Mechanical endurance monostable

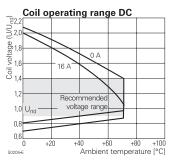
monostable >20x10⁶ operations bistable >1x10⁶ operations

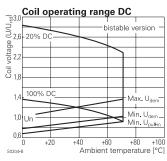




Coil Data	
Coil data, monostable coil	
Coil voltage range	5 to 110VDC
Operative range, IEC 61810	
flux proof version	2
wash tight version	1

Coil vers	sions, DC co	il			
Coil	Rated	Operate	Release	Coil	Rated coil
code	voltage	voltage	voltage	resistance	power
	VDC	VDC	VDC	$\Omega \pm 10\%^{1)}$	mW
005	5	3.8	0.5	54	500
006	6	4.5	0.6	68	500
012	12	9.0	1.2	270	500
024	24	18.0	2.4	11001)	500
048	48	36.0	4.8	44001)	500
060	60	45.0	6.0	6540 ¹⁾	500





Coil Data, bistable coil	1 coil	2 coils
Coil voltage range	5 to 2	4VDC
Operative range, IEC 61810		1
Reset voltage min/max, % of Urtd	70/110%	75/120%
Min./Max. energization duration	20ms/1min	at < 50%DF

Coil	versions	s, bistable

Coil	Rated	Set	Reset	Reset	Coil	Rated coil
code	voltage	voltage	voltage	R1	resistance	power
	VDC	VDC	VDC	Ω/W	$\Omega \pm 10\%^{1)}$	mW
Coil ver	sions, bis	table 1 co	il			
A05	5	3.7	3.6	39/0.5	21	1250
A12	12	9.0	8.7	220/0.5	115	1250
A24	24	18.0	16.7	820/0.5	460	1250
Coil ver	sions, bis	table 2 co	ils			
F12	12	9.0	9.0		105 ¹⁾	1250
F24	24	18.0	18.0		460 ¹⁾	1250

¹⁾ Coil resistance ±15%.

All figures are given for coil without pre-energization, at ambient temperature +23°C, duty factor 20%. Other coil voltages on request.



Special Load PCB Relay RP3SL (Continued)

Insulation Data	
Initial dielectric strength	
between open contacts	2000V _{ms}
between contact and coil	4000V _{rms}
Clearance/creepage	*****
between contact and coil	≥8/8mm
Material group of insulation parts	Illa
Tracking index of relay base	PTI250V

Other Data

Material compliance: EU RoHS/ELV, China RoHS, REACH, Halogen content refer to the Product Compliance Support Center at www.te.com/customersupport/rohssupportcenter

Ambient temperature flux proof version

flux proof version -40 to +70°C wash tight version -40 to +35°C

Category of environmental protection

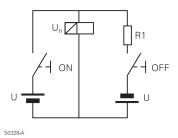
IEC 61810 RTII - flux proof, RTIII - wash tight

Vibration resistance (functional), form A contact 20g
Shock resistance (destructive) 100g
Terminal type PCB-THT
Mounting distance, 12A/16A 0mm/≥3mm
Weight 18g
Resistance to soldering heat THT, IEC 60068-2-20
flux proof version 270°C/10s
wash tight version 260°C/5s

Packaging/unit

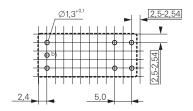
monostable and bistable 1coil version tube/20 pcs., box/500 pcs. bistable 2coil version tray/25 pcs., box/100 pcs.

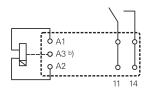
Circuit scheme for bistable 1 coil



PCB layout / terminal assignment

Bottom view on solder pins





Bistable versions:

Indicated contact position during or after coil energization with reset voltage.

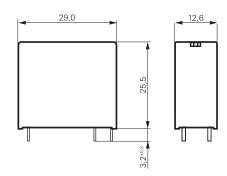
-

2-coil versions: Operate A2, A3

Reset A1, A3

b) for 2 coil version only

Dimensions





Special Load PCB Relay RP3SL (Continued)

Product code structure			Typical product cod	e RP	3	SL	012
Туре							
RP Special Load PCB Relay RP 3 SL							
Version					•		
3 Flux proof	7	Wash tight					
Contact configuration / contact material							
SL 1 form A contact (1 NO), AgSnO ₂							
Coil							-
Coil code: please refer to coil versions table							

Product code	Version	Contact material	Coil version	Coil	Part number
RP3SL005	1 form A (NO) contact	AgSnO	DC coil	5VDC	1393230-7
RP3SL012	16A			12VDC	1393230-9
RP3SL018	flux proof			18VDC	1-1393230-0
RP3SL024				24VDC	1-1393230-1
RP3SL048				48VDC	1-1393230-2
RP3SL060				60VDC	1-1393230-3
RP3SLA06			Bistable 1 coil	6VDC	1393230-2
RP3SLA24				24VDC	1393230-4
RP3SLF12			Bistable 2 coils	12VDC	1393230-5

This list represents the most common types and does not show all variants covered by this datasheet. Other types on request.